

PART NUMBER

PFF5-4652

DESCRIPTION

BMW Offset Lower Radiator Bush Kit

INSTALLATION GUIDE

Contents (parts per pack):

1 x Polyurethane A Bush

1 x Polyurethane B Bush

Please read the complete fitting instructions and check package components before fitment. These fitting instructions are to be used as a guide and in conjunction with workshop manual. It is recommended that:

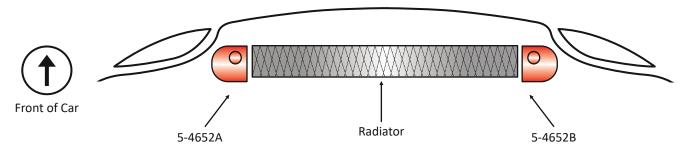
- -all work to be carried out by a licensed technician;
- -all safety precautions adhered to;
- -wheel alignment to be checked and adjusted as required after any suspension work.
- -All fasteners must be tensioned to manufacturer's torque settings.

Perforn rethane.

Fitting Instructions:

Applicable to E46 only.

- 1. From underneath the vehicle, unclip the plastic mounting brackets that attach to the chassis frame rail, ensuring the radiator is supported
- 2. Place the replacement A bush on the left side of the radiator as shown in Fig 1 so that the offset bore is closer to the front of the vehicle. Push it onto the spigot of the radiator as shown in Fig 2.
- 3. Repeat on the other side of the radiator with the replacement B bush.
- 4. Place the plastic mounting clips removed earlier onto each bush and clip them back onto the frame rail.






Figure 1




Figure 2

Figure 3

Figure 4